

Economic outlook¹

Revised forecast 2020

October 2020

No part of this publication may be reproduced, copied, stored in, or introduced into a retrieval system, or transmitted in any form or by any means (electronic, digital, mechanical, photocopying, recording, or otherwise) without prior written permission from the Centrale Bank van Aruba.

¹ This document includes estimates and forecasts that represent assumptions and expectations of the Centrale Bank van Aruba considering the information available up to and including August 18, 2020 for GDP and May 20, 2020 for BOP. These estimates and forecasts involve uncertainties. Therefore, the actual results may differ from those estimated and projected in this document. Consequently, no guarantee is presented or implied as to the accuracy of specific estimates and forecasts contained herein. The Centrale Bank van Aruba does not assume any liability for any loss that may result from reliance on this information.

Contact: Centrale Bank van Aruba Research Department <u>researchmanagers@cbaruba.org</u>

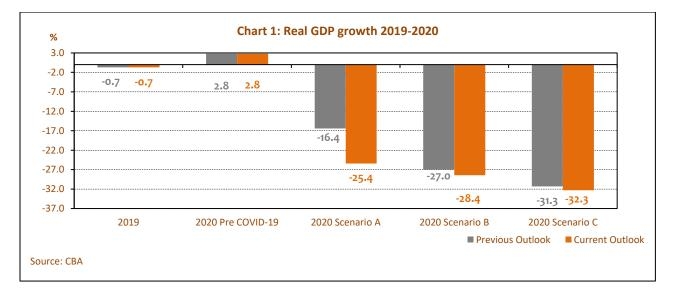
Table of Contents

1.	Intro	oduction1
2.	Eco	nomic forecast
	2.1	Gross domestic product and its components 2
		Pre COVID-19 scenario
		Scenario A – Quick Recovery4
		Scenario B – Slow Recovery5
		Scenario C – Lingering Recovery5
		Nominal growth rates6
	2.2	Projected impact on the balance of payments and net foreign assets7
		Pre COVID-198
		Scenario A – Quick Recovery9
		Scenario B – Slow Recovery 10
		Scenario C – Lingering Recovery
	2.3	Outlook assumptions and risks12
3.	Con	cluding remarks15

1. Introduction

Based on available data² and considering the significant level of uncertainty regarding the COVID-19 pandemic and the economic recovery, the Centrale Bank van Aruba (CBA) updated its estimates for the economic output based on different scenarios for the year 2020. This update follows new information on public consumption and the expectations regarding the recovery of the tourism sector. More specifically, public consumption was adjusted downwards to more accurately reflect actual government consumption in the respective scenarios. In addition, a slower recovery of tourism activity is assumed in comparison to the previous forecast (of July 2020).

Due to measures taken by the Aruban government (GOA) to protect human lives from the COVID-19 pandemic, the Aruban economy continues to be severely affected despite the reopening of our borders to tourism and travel. The depth and extent of the economic crisis depends largely upon the duration of the COVID-19 pandemic and the subsequent tourism recovery trajectory in addition to future government financing arrangements. Consequently, for 2020 real Gross Domestic Product (GDP) in Aruba is currently projected to contract between 25.4 percent (Scenario A: no significant tourism activity for 3 months) and 32.3 percent (Scenario C: no significant tourism activity for 9 months), compared to an estimated growth of 2.8 percent in a scenario where, among other things, the pandemic would not have occurred (Chart 1).³ The revised forecasted economic contraction is the result of a strong drop in tourist arrivals, private consumption (and related imports) and, in scenarios B and C, investment.



² Based upon economic developments and available data up to and including August 18, 2020.

³ The estimated growth rate of 2.8 percent in a scenario without COVID-19 does not take into account the fiscal reform measures that were planned, and it is largely based on the estimates of the Economic Outlook published in December 2019 .

2. Economic forecast

2.1 Gross domestic product and its components

Due to the significant uncertainty surrounding the duration of the COVID-19 pandemic and the speed of the economic recovery thereafter, the total extent of the impact on the estimated economic output was recalculated for a number of scenarios, under different assumptions for the duration of the tourism lockout,⁴ hotel occupancy rates, (direct tourism) employment levels, and tourism activities.

The CBA worked out a pre COVID-19 scenario for the purpose of comparison, as well as three post COVID-19 scenarios⁵.

- 1. **Pre COVID-19 No health pandemic and economic crisis:** under this scenario, GDP growth was estimated under conditions without the occurrence of the COVID-19 pandemic.
- 2. Scenario A Quick Recovery: under this scenario, there is no significant tourism activity for a period of 3 months, followed by a relatively slow recovery of hotel occupancy rates and tourism employment in the third and fourth quarters of 2020. It is assumed that the government provides an Afl. 950 monthly allowance to those who lost their jobs due to the crisis for the duration of 6 months. In addition, 60.0 percent of the salary of workers of companies that have lost at least 25.0 percent of revenues due to the crisis is subsidized. Also, savings held by households will partially supplement private consumption during this period.
- 3. Scenario B Slow Recovery: in this scenario, there is no significant tourism activity for a period of 6 months with an increase in the number of job losses in the second and third quarter, and a slower recovery in hotel occupancy and tourism-related employment levels in the fourth quarter of 2020. The government provides an Afl. 950 monthly allowance to the unemployed due to the crisis for the duration of 6 months, and subsidizes the salary of workers of companies that have lost at least 25.0 percent of revenues due to the crisis with 60.0 percent. Household savings are assumed to partially supplement private consumption during this period.
- 4. **Scenario C Lingering Recovery:** under this scenario, there is no significant tourism activity for the remainder of 2020, with the job loss just slightly more severe than in scenario B as the assumption is that most direct jobs will be lost during the second and third quarters of 2020, and the recovery is limited in the fourth quarter under scenario B. The government will provide an Afl. 950 monthly allowance to all those who become unemployed due to the crisis for the

⁴ At the time of publication, the government of Aruba announced that the tourism lockout that started on March 17, 2020, would be lifted in phases starting on June 15, 2020.

⁵ The salary subsidy has been taken into account during this forecasting round.

duration of 6 months, as well as subsidize the salary of the employees of companies that have lost more than 25.0 percent of revenues. Furthermore, similar to previous scenarios, savings held by households are expected to partially supplement private consumption during this period.

Table 1. GDP Scenarios

Pre COVID-19	Scenario A	Scenario B	Scenario C
GDP growth is	No significant tourism	No significant tourism	No significant tourism
estimated without	activity for 3 months.	activity for 6 months .	activity for 9 months.
the occurrence of	Slow recovery of hotel	Slower recovery of hotel	Recovery of hotel
the COVID-19	occupancy rates and	occupancy rates and	occupancy rates and
pandemic.	tourism employment.	tourism employment.	tourism employment as of
			2021.
	Afl. 950 monthly	Afl. 950 monthly	Afl. 950 monthly allowance
	allowance from the	allowance from the	from the government to
	government to the	government to the	the unemployed for 6
	unemployed for 6 months.	unemployed for 6	months.
		months.	
	Salary of employees from	Salary of employees from	Salary of employees from
	companies that lost at	companies that lost at	companies that lost at least
	least 25.0 percent of	least 25.0 percent of	25.0 percent of revenues, is
	revenues, is subsidized by	revenues, is subsidized by	subsidized by 60.0 percent.
	60.0 percent.	60.0 percent.	
	Savings held by	Savings held by	Savings held by households
	households will partially	households will partially	will partially supplement
	supplement private	supplement private	private consumption for
	consumption for the	consumption for the	the period in which there is
	period in which there is no	period in which there is no	no significant tourism
	significant tourism	significant tourism	activity
	activity.	activity.	

The 12-month average inflation rate for 2020 in the various scenarios is estimated at 1.4 percent. This is significantly lower than the 4.3 percent recorded in 2019. The expected lower rate of inflation results from the decrease in electricity tariffs as of January 1, 2020, the absence of the impact of the introduction of the BAVP, as well as the assumption of lower stable oil prices, and no tax increases. Potential price effects from a decrease in demand due to the pandemic were not taken into account. The latter implies that the inflationary pressures could even be lower.

Pre COVID-19 scenario

In the situation where the pandemic would not have occurred, real GDP is estimated to have grown by 2.8 percent, driven mainly by a strong increase in private investment, induced by the start of

construction of several large projects in the tourism sector and activities related to the implementation of the Gateway 2030 project at the airport.

In addition, there would likely have been a pick-up in private consumption due to increased employment associated with mentioned investment projects. On the other hand, tourism activities in real terms would likely have edged down given limited airlift growth capacity, thus contributing negatively to output growth. It should be noted that in this scenario, the potentially mitigating impact of the tax reform that was planned before the onset of the COVID-19 crisis on private consumption and investment, and, thus, GDP was not considered.

Scenario A – Quick Recovery

If tourism activity is limited for three months up to and including June 2020 and rebounds in the second half of the year, GDP in real terms is projected to contract by 25.4 percent in 2020, due to steep declines in tourism exports and private consumption (and related imports).

In this scenario, tourism service exports, the main driver of economic growth, contract by 61.3 percent. This drop is the result of the decision of the government of Aruba to lock-out international visitors as of March 17, 2020 up to mid-June 2020. As such, hotel occupancy on the island is at 1.7 percent during the second quarter of the year. As the ban was lifted in July 2020, occupancy is assumed to recover to 10 percent in the third quarter and to 30 percent in the fourth quarter of the year.

Total investment is expected to increase by 11.4 percent, as private investment is projected to grow by 11.1 percent, under the assumption that relatively large projects, such as AAA Gateway 2030, the WEB RECIP project, and the construction of large scale hotels will kick off once the shelter in place is rolled back. The impact of these large projects is expected to outweigh the planned completion of the renovation of the Dr. Horacio E. Oduber hospital and the construction of the Watty Vos Boulevard. The budgeted investments of the government are expected to increase by 21.9 percent, partly due to an additional Afl. 20 million to stimulate the economy, and thus complement the growth in private investment.

In this scenario, private consumption in real terms suffers a significant drop in the second quarter when a large number of contractors and employees in the tourism sector and in adjacent sectors lost their jobs as a result of hotels closing down or hotel projects that were interrupted, as well as employees from other sectors losing their source of income due to the shelter in place and social distancing measures taken by the government to slow down the spread of the virus. As borders are reopened in the third quarter and people get back to work, the drop in private consumption is likely to subside significantly. On balance, private consumption is forecasted to decline by 12.8 percent in 2020.

Public consumption is projected to experience a decrease of 9.7 percent. While the government increases transfers to the general health insurance (AZV) in part to cover additional health costs, expenditure on goods and services as well as wages are expected to decline.

As the number of tourists that visit Aruba falls, the demand for imported goods and services to cater to these tourists also wanes. Combined with a strong decline in private consumption, imports are expected to contract by 36.4 percent.

Scenario B – Slow Recovery

With low activity in the tourism sector lasting six months up to including September 2020 and tourism activity strengthening significantly in the fourth quarter of the year, the forecast for real GDP growth is -28.4 percent in 2020, owing to sharp contractions in tourism exports, private consumption, and to a lesser extent private investment.

In the scenario of a six-month ban on incoming travel, tourism service exports decrease by 65.4 percent. The longer duration of the travel ban leads to an occupancy rate of 0 percent for the third quarter of the year, while the fourth quarter is projected to register an occupancy rate of 1.7 percent. Furthermore, as the pandemic lasts longer and economic activity in various source markets is subdued for a longer period, a slower recovery is expected in the fourth quarter of 2020, compared to scenario A.

In this scenario, total investment is forecasted to decrease by 1.9 percent. While public investment is assumed to grow by about 21.9 percent, a reduction in private investment of 2.6 percent is foreseen. This reduction is the consequence of further delays in large construction projects, such as AAA Gateway 2030 and WEB RECIP, as well as the postponement of large hotel construction projects.

Under the assumption of a six-month travel ban, the drop in real private consumption is expected to be larger than in the 3-month closure scenario, amounting to 14.4 percent. This is because in the case of limited tourism activity for 6 months, lay-offs continue in the third quarter, and the recovery after reopening in the fourth quarter is assumed to be much slower than it would be with a reopening after three months.

Public consumption in real terms is also anticipated to contract albeit at a lower rate of 8.0 percent compared to the previous scenario. This is primarily due to an increase in transfers to the AZV to cover additional health costs, which would be larger under a 6-month scenario. As a result of the larger decreases in private consumption, tourism exports, and private investment, the 41.9 percent drop in imports is also more pronounced in this scenario compared to the previous one.

Scenario C – Lingering Recovery

In case of no significant tourism activity for the rest of the year (up to including December 2020), economic output in real terms is anticipated to contract by 32.3 percent in 2020, resulting from strong downturns in tourism exports, private consumption, and private investment.

This scenario presents the severe situation in which the tourism activities for 2020 mostly relate to the first quarter of the year, prior to the travel restrictions of March 17, 2020. With a relatively low

occupancy for the second, third and fourth quarter of 2020, tourism service exports would drop by 71.2 percent.

Total investment declines by 5.3 percent, as private investment slows down due to significant delays in major construction projects, such as the AAA Gateway 2030 and the WEB RECIP. In addition, the relatively large hotel construction projects, which have not yet started prior to the border closure, are not expected to initiate in 2020. In this scenario, only public investment would show a growth of 21.9 percent, somewhat mitigating the fall in private investment. It should be noted that the difference in investment between scenario B and C is smaller than that between A and B, given that in scenario A, the large hotel constructions are still expected to take place (albeit with a delay) in 2020, while both scenario B and C entail the postponement of these projects.

In the scenario of a 9-month travel ban, the fall in private consumption is projected to be steep at 17.6 percent.

Table 1: Growth of real GDP and its components 2019-2020 (in percent)							
Indicator	2019 ^e	2020 ^f	2020 Scenario A ^f	2020 Scenario B ^f	2020 Scenario C ^f		
Current Outlook (September 2020)							
GDP	-0.7	2.8	-25.4	-28.4	-32.3		
Consumption	-0.3	-0.2	-12.0	-12.9	-14.5		
Private consumption	-0.1	3.0	-12.8	-14.4	-17.6		
Public consumption	-0.9	-10.6	-9.7	-8.0	-4.7		
Investment	-0.9	17.8	11.4	-1.9	-5.3		
Private investment	1.7	19.4	11.1	-2.6	-6.2		
Public investment	-46.9	-34.4	21.9	21.9	21.9		
Exports	1.7	-0.9	-62.5	-67.0	-71.9		
Tourism exports	2.7	-1.4	-61.3	-65.4	-71.2		
Imports	2	0.7	-36.4	-41.9	-44.3		

Public consumption is also expected to register a decrease of 4.7 percent, given the lower level of government operational spending. On the other hand, additional government spending related to health costs is assumed to rise proportionally to the duration of the pandemic.

The 44.3 percent drop in the import of goods reflects the declines in tourism exports, private consumption, and private investment. As the additional drop in these components compared to the previous scenario is relatively subdued, so is the additional fall-off in imports.

Nominal growth rates

GDP in nominal terms is estimated to decrease between 28.6 percent and 34.3 percent in 2020 (Table 3). The outcome will depend on which scenario plays out.

	2019 ^e	2020 Pre COVID-19 ^f	2020 Scenario A ^f	2020 Scenario B ^f	2020 Scenario C ^f
GDP	2.8	3.4	-28.6	-32.5	-34.3
Consumption	1.5	0.5	-11.2	-12.0	-13.7
Investment	1.7	19.7	13.2	-0.3	-3.8
Exports	4.3	1.1	-64.1	-70.2	-72.3
Imports	2.7	2.3	-35.5	-41.1	-43.4

Table 3. Nominal GDP projections across different scenarios for 2020

f = forecast

2.2 Projected impact on the balance of payments and net foreign assets

The CBA also estimated a pre COVID-19 scenario for the purpose of comparison, as well as 3 post COVID-19 scenarios for the balance of payments and net foreign assets.

- 1. **Pre COVID-19 No health pandemic and economic crisis:** In this scenario, the balance of payments and net foreign assets were estimated under conditions without the occurrence of the COVID-19 pandemic.
- Scenario A Quick Recovery: this scenario assumes no significant tourism activity during months April 2020 up to including June 2020, a decrease in economic activity, a slowdown in foreign investments, a drop in imports, reduced outflows as a result of strengthened capital control measures, and a deterioration in the government fiscal balance accompanied by an increase in government foreign borrowing.
- 3. Scenario B Slow Recovery: this scenario assumes no significant tourism activity during months April 2020 up to including September 2020, a decrease in economic activity, a slowdown in foreign investments, a drop in imports, reduced outflows as a result of strengthened capital control measures, and a deterioration in the government fiscal balance accompanied by an increase in government foreign borrowing.

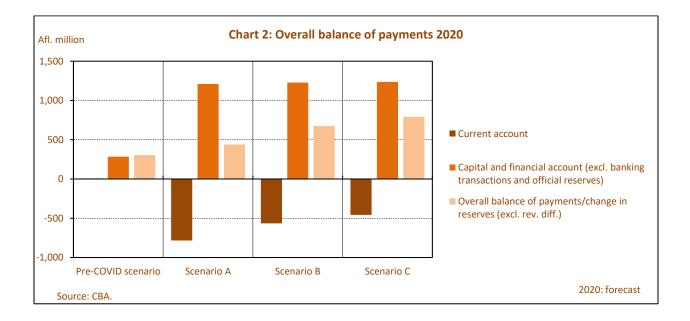
4. **Scenario C – Lingering Recovery:** this scenario assumes no significant tourism activity during months April 2020 up to including December 2020, a decrease in economic activity, a slowdown in foreign investments, a decline in imports, reduced outflows as a result of strengthened capital control measures, and a deterioration in the government fiscal balance accompanied by an increase in government foreign borrowing.

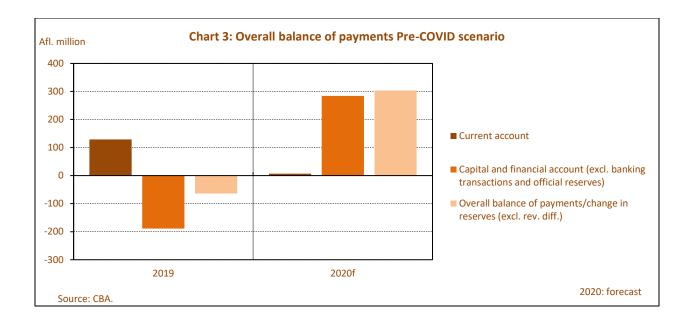
Pre COVID-19

In a scenario without the COVID-19 pandemic in 2020, the current account surplus is projected to have contracted to Afl. 6.7 million (Charts 2 and 3). Increased domestic demand, along with rising tourism demand and demand for construction materials related to large investment projects would have led to higher import payments. An expansion in nominal tourism credits, driven by growing tourism demand, albeit at a slower pace, would have partially compensated for the rise in import payments.

The capital and financial account balance is projected to have turned positive to an Afl. 283.9 million surplus in 2020. A strong increase in investment would have driven a surplus on the financial account, compensating for reduced government foreign borrowing assuming that the government would have continued improving its fiscal balance.

As a result, the overall balance would likely have turned positive to an Afl. 303.8 million surplus in 2020. Consequently, the net foreign assets in this scenario are estimated to have increased to Afl. 2,016.3 million in 2020, and would have remained above the required current account coverage ratio.



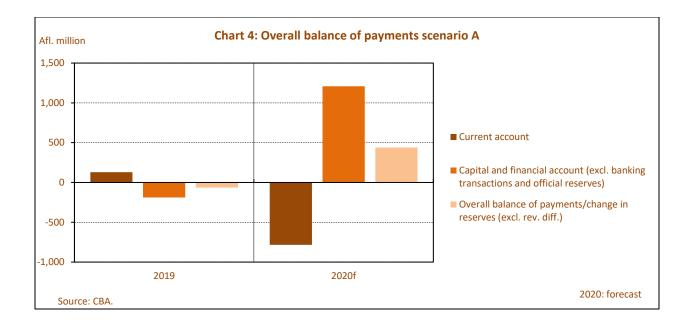


Scenario A – Quick Recovery

In a scenario in which there is no significant tourism activity for 3 months up to including June 2020, the current account is projected to turn negative in 2020 to an Afl. 783.0 million deficit (Chart 2 and 4). A sharp drop in tourism credits of about 64 percent, due to a steep decline in tourist arrivals, would lead to a large current account deficit in 2020. The latter would be partially mitigated by a contraction in imports of goods, as both resident demand and tourism demand decline. Furthermore, reduced services payments and lower income and current transfer outflows would also help to partially mitigate the loss in tourism credits.

The capital and financial account is expected to turn positive in this scenario and post an Afl. 1,209.1 million surplus in 2020. An expected jump in the fiscal deficit, resulting from the COVID-19 pandemic, would lead to substantial government foreign borrowing. The latter would compensate for a slowdown in incoming investment flows as tourism related projects would undergo delays.

All in all, the overall balance of payments is projected to record a significant surplus of Afl. 439.3 million in 2020. Accordingly, the net foreign assets would rise to Afl. 2,151.8 million in 2020 and remain above the minimum required current account coverage ratio.

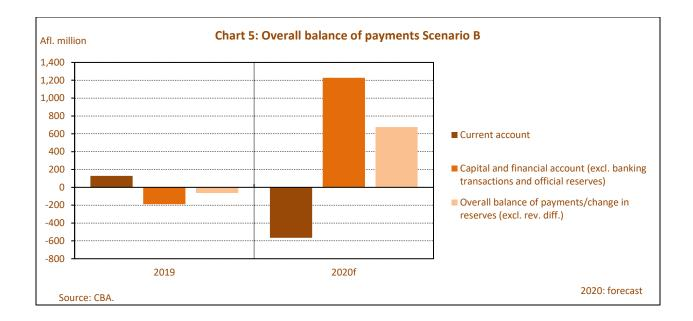


Scenario B – Slow Recovery

With no significant tourism activity for 6 months up to including September 2020, the current account is estimated to become substantially more negative in 2020. The current account is expected to register an Afl. 565.5 million deficit in 2020, as tourism credits contract by over 70 percent. However, the drastic drop in tourism demand and domestic demand would reduce imports of goods more significantly than in the previous scenario, and partially mitigate the impact of the loss in tourism credits (Chart 5).

The capital and financial account is projected to record larger net inflows than in scenario A, as the more pronounced economic contraction results in larger fiscal deficits and greater external government financing. As such, the capital and financial account is expected to post an Afl. 1,227.2 million surplus in 2020. However, as tourism and the economy contract more steeply compared to scenario A, investments would be more negatively affected and reduce more significantly.

The overall balance is estimated to register an Afl. 674.8 million surplus in 2020, as large capital and financial account inflows mitigate the impact of the loss in tourism credit inflows in the current account. Consequently, the net foreign assets are expected to expand to Afl. 2,387.3 million in 2020 and are estimated to remain above the minimum required current account coverage ratio in 2020.

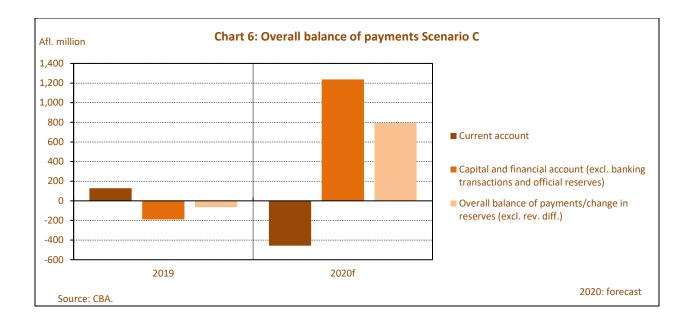


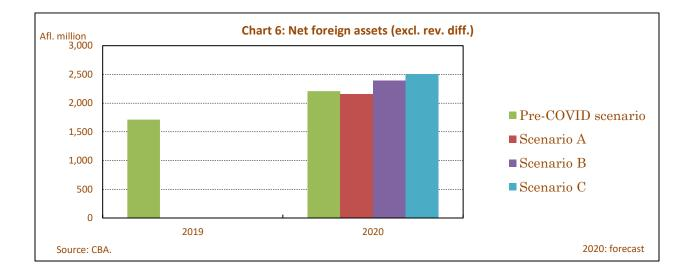
Scenario C – Lingering Recovery

In a scenario with no significant tourism activity for 9 months, the current account is anticipated to become more negative in 2020 compared to scenario B, as tourism contracts more heavily. The current account is expected to record an Afl. 457.1 million deficit in 2020, as tourism credits fall by over percent. A slightly more pronounced decrease in tourism demand and domestic consumption compared to scenario B would result in a steeper contraction in imports of goods, partially compensating for the drop in tourism credits (Chart 6).

The capital and financial account is projected to register an Afl. 1,236.6 million surplus in 2020, as a heavier drop in tourism and economic activity widens the fiscal deficit compared to scenario B, and triggers a higher amount of foreign borrowing. On the other hand, investment inflows decrease more noticeably in the absence of significant tourism activity for the remainder of 2020. The latter, partially mitigates the effect of the higher inflow of foreign borrowing.

On the whole, the overall balance is estimated to record an Afl. 792.7 million surplus in 2020. The net foreign assets are expected to rise to Afl. 2,505.2 million in 2020, remaining well above the minimum of three months of current account payments (Chart 7).





2.3 Outlook assumptions and risks

Given the unprecedented nature of the COVID-19 pandemic and its huge effects on the Aruban economy, as well as many uncertainties surrounding the revival thereof, a number of assumptions are made to estimate the different scenarios. The main assumptions and risks to this outlook scenarios are:

 Duration of the pandemic. In all scenarios, the duration of the pandemic and the associated recovery of the tourism sector, depending on still upholding certain travel restrictions on inbound travel are driving factors underlying the outcomes. If the length of the partial travel ban deviates from the chosen ones in the scenarios, the outcomes will likely be affected. Moreover, the duration and impact of the second COVID-19 contagion wave, which is currently being felt, cannot be underestimated and may have significant effects on output.

- Speed of recovery. Some very specific assumptions regarding the recovery of hotel occupancy rates and the employment levels in each quarter underly the calculations for the various scenarios. If tourists turn out to be more reluctant to travel and/or spend less during their stay-over than in our assumptions, this could mean lower receipts from tourism activities, unemployment remaining at higher levels for a larger period, and longer depressed consumption, which on its turn would cause more severe contractions in economic output. Conversely, if the propensity to travel and/or visitor spending are larger than assumed in the scenarios, GDP outcomes could be less negative. Note also that the estimations assume a similar spending pattern by tourists at given occupancy rates and do not take into account the loss in revenues or additional costs related to a 1.5 meter economy and other social distancing measures.
- Developments in the labor market. The assumption in the estimations is that once the travel ban is eliminated and economic activity picks up, people that were furloughed or lost their jobs during the shutdown will gradually go back to work. This assumption does not, however, consider a plausible situation where businesses that employed these people before the crisis, have gone out of business and their former jobs no longer exist. This situation could lead to a slower recovery of the labor market, and, thus, the economy. Moreover, many employees who manage to keep their jobs, may experience increased job insecurity and lower wages, which would likely lead to a much more cautious spending pattern, putting additional strains on private consumption.
- Investment projects. The timely execution of relatively large investment projects is always a source of risk for GDP projections. In these scenarios, this risk is amplified due to a significant dampening of profits as well as in profit outlook, a lower investment appetite once all restrictions are lifted, and the ability to obtain financing. Furthermore, the conditions for obtaining financing in a post-pandemic economic recovery period may not be favorable. Moreover, setbacks in these investments projects also could reduce FDI inflows and, thus, international reserves.
- Additional government measures. The government may introduce additional measures to reduce its deficit, such as further lowering personnel expenses and/or introducing tax measures for the general public. Such measures could have a dampening effect on private consumption. This effect would be even larger if the government is unable to obtain full financing of its deficit or short-term liquidity support. In that case, more stringent measures could be necessary, and the government may not be able to provide ample social assistance to vulnerable groups and to those who lost their jobs. Furthermore, the expected government

financial position and associated government foreign borrowing have a significant impact on the net foreign assets. Thus, deviations in the expected fiscal outcome and external financing would affect the net foreign assets position.

- World oil prices. Oil prices have been quite volatile over time and have fallen at unprecedented rates since the beginning of 2020 and the onset of the COVID-19 pandemic. Due to the inherent volatility of oil prices, exacerbated by the uncertainty of the duration of this crisis and the strength of the subsequent economic recovery, oil price projections for this year seem even more uncertain than usual. Oil prices at current levels for a prolonged period potentially could influence local utility and gasoline prices, as well as import prices for goods and thus the inflation rate.
- Tourism recovery. An important risk to economic growth and the level of the NFA is tourism performance. In the past years, Aruba experienced stronger than expected tourism growth. However, the COVID-19 pandemic, and the measures taken by the government to contain its impact on public health, have led to the restriction of mobility, particularly that of international travel. The duration of travel restrictions around the world influences tourism services exports. Furthermore, new travel rules that consider social distancing measures will arise once borders are open, thereby limiting, e.g., the seat capacity that airlines are able to offer. Finally, global economic growth is projected to be negative this year, further weakening potential tourism performance. The Aruba Hotel and Tourism Association (AHATA) currently expects a slow and gradual recovery after the elimination of the domestic travel ban, i.e., an average occupancy rate of 10.0 percent in the third quarter and 30.0 percent in the fourth quarter of 2020. However, the actual hotel occupancy is not only dependent on the elimination of Aruba's travel ban. It also depends on the softening of travel restrictions in other markets, the appetite of tourists for international travel, the seat capacity that airlines would be able to offer, and the household financial situation of potential visitors, particularly from the U.S.A, which is Aruba's main market.

3. Concluding remarks

Based upon certain scenarios, the CBA concludes that the Aruban economy, which would have grown at an estimated 2.8 percent in 2020 in the absence of the COVID-19 pandemic, could contract between 25.4 percent to 32.3 percent in real terms in 2020. In nominal terms, this comes to 28.6 percent and 34.3 percent.

The expected relatively poor performance in the tourism sector is the main driver in all scenarios, with the ensuing job loss having a strong drag on private consumption. The latter is partially mitigated by the financial and social assistance program of the government to individuals and companies. However, the expected decrease in the operational expenses of the government pushes down public consumption as well. Private consumption may come under additional pressure, depending if the government needs to take additional measures to reduce its deficit. In the scenario of the 3-month travel ban, investment is still expected to record an increase in 2020, with a number of large projects initiating in the second half of the year. In the case that tourism sector activity is depressed for a longer period of time, most large projects are expected to be postponed, and thus, investment will contract in 2020.

Under pre-COVID-19 scenario, the level of NFA would have expanded by Afl. 303.8 to Afl. 2,016.3 million. Including the COVID-19 impact, NFA would reach a level between Afl. 2,151.8 million and Afl. 2,505.2 million in 2020. The latter is due mainly to an expected increase in government foreign borrowing, as well as a significant drop in imports, which compensates for the decline in tourism credits.

Due to the open nature of the Aruban economy, international developments, especially in the U.S.A., play a significant role in its economic output. Recovery from the COVID-19 pandemic is, thus, dependent on the further lifting of inbound travel restrictions by the government of Aruba, the softening of travel restrictions in other countries, their economic recovery, potential new travel rules in place, and the willingness of people to travel once travel restrictions are lifted. This willingness relates not only to potential safety concerns but also to the adverse impact that the crisis may have had on their disposable income.

In the medium term, domestic real output is projected to recover gradually to pre-pandemic levels, with real GDP growth estimated at 1.1 percent, which will likely remain well below potential output levels under current fundamentals. Therefore, risks to this forecast lie mainly on the downside. Without the implementation of the structural reforms, that are necessary to strengthen economic resilience in the short to medium term, these risks are likely to materialize and exacerbate economic vulnerabilities.